

INVESTOR PRESENTATION POST FY 2016 RESULTS

This presentation contains certain forward-looking statements based on current expectations, forecasts and assumptions that involve risks and uncertainties.

These statements are based on information available to the Company as of the date hereof. All forward-looking statements are TF1 management's present expectations of future events, beliefs, intentions or strategies and are subject to a number of factors and uncertainties that could cause actual results to differ materially from those described in the forward-looking statements.

TF1 GROUP ACTIVITIES AND ORGANISATION



BROADCAST





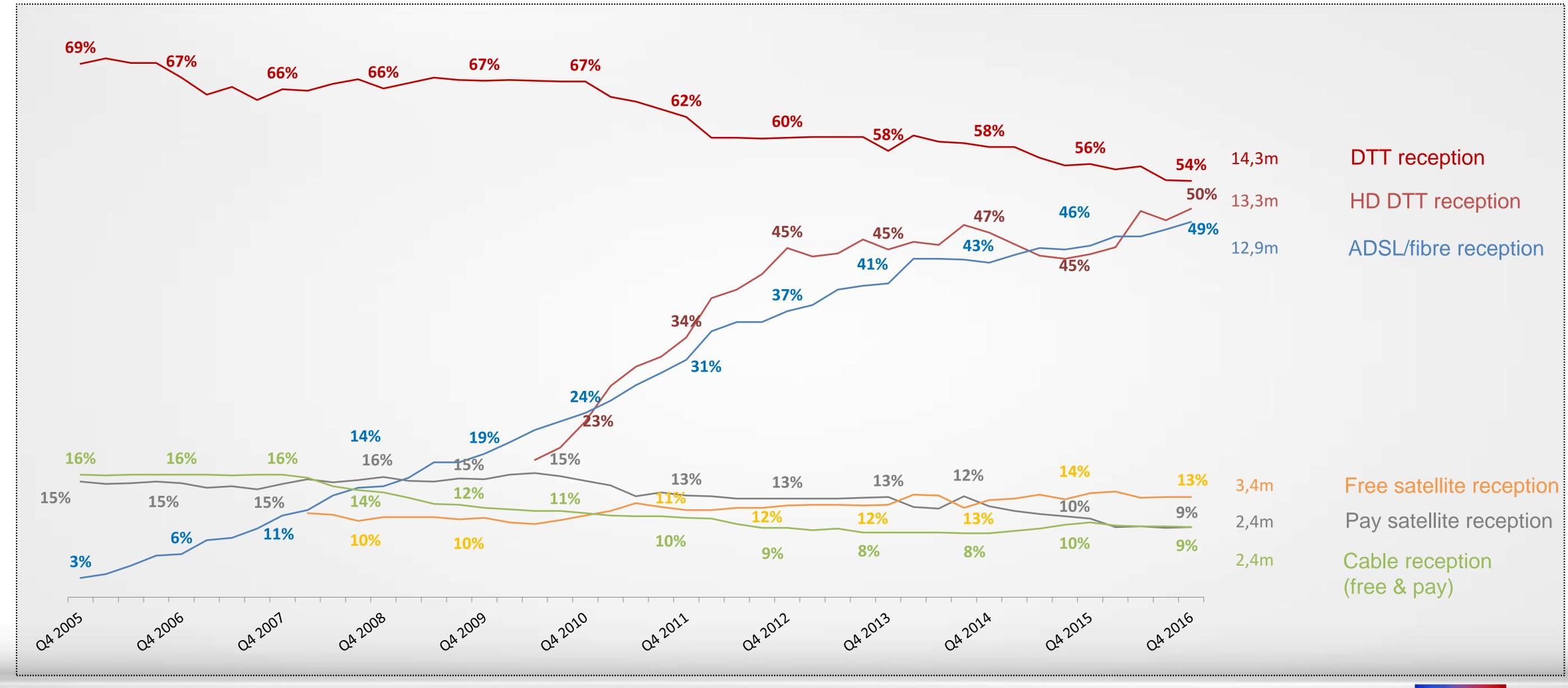
STUDIOS & ENTERTAINMENT



TV RECEPTION MODES IN FRANCE

EVOLUTION OF RECEPTION MODES AS A % OF HOUSEHOLDS

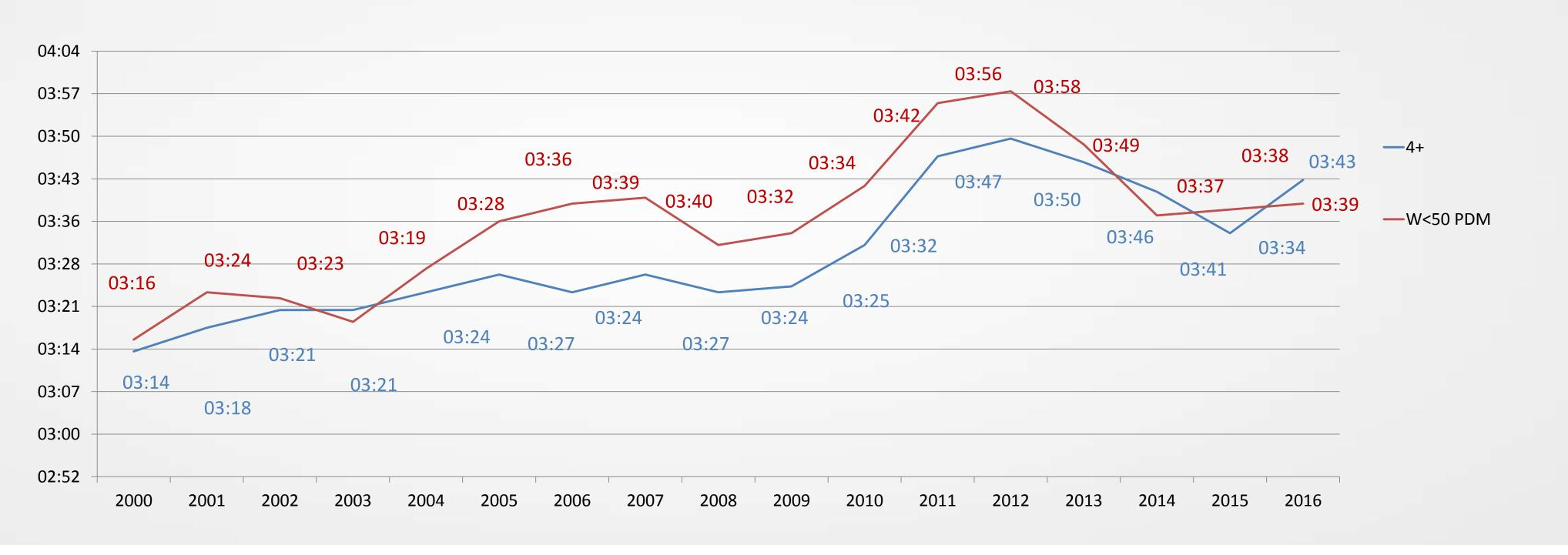
(Main reception mode as a % of households equipped with TV)



TV CONSUMPTION REMAINS AT A HIGH LEVEL

Evolution of TV consumption (linear & IPTV) between 2000 and the full year 2016





These figures do not include viewing time (live or catch-up) spent on secondary devices (computers, tablets, smartphones). However, Médiametrie has been measuring daily catch-up IPTV consumption since September 29, 2014, and these figures have been included in viewing time statistics from the fourth quarter of 2014.





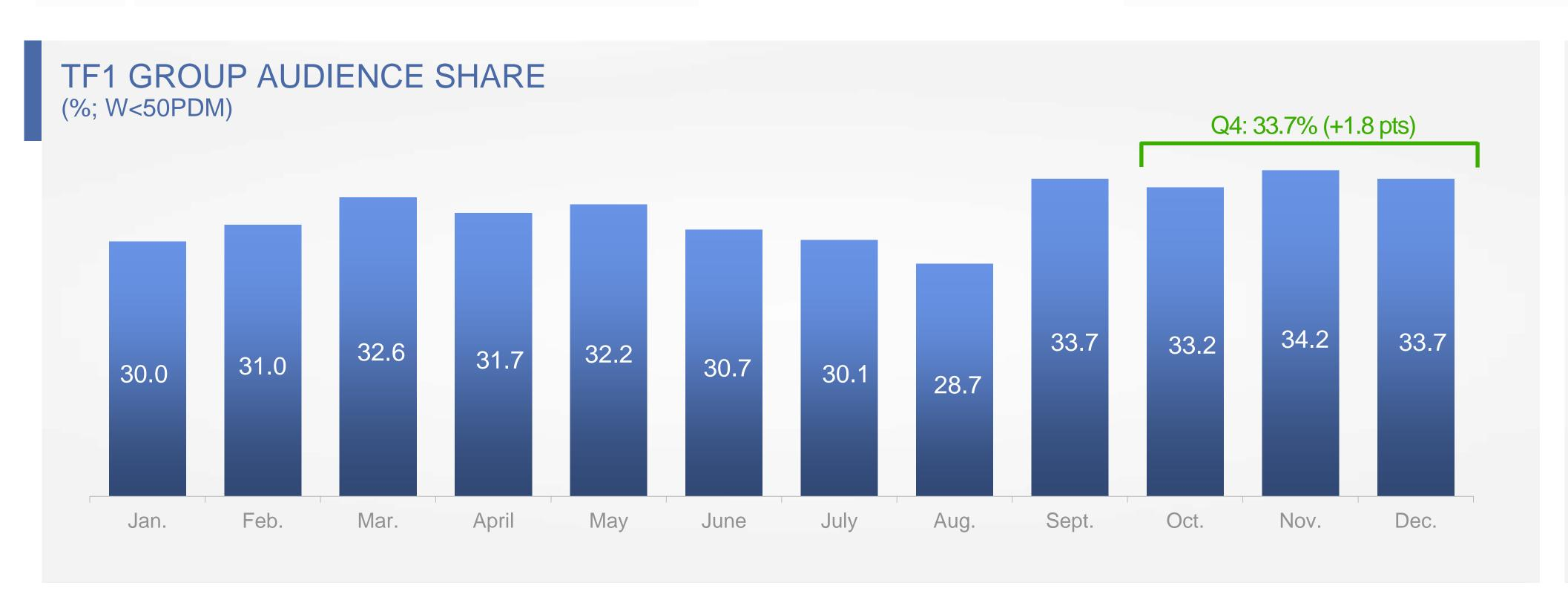
ANNUAL RESULTS 2016

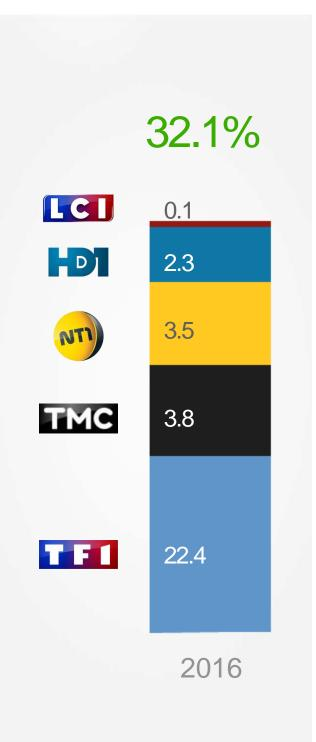
2016: A YEAR OF TRANSFORMATION



MULTICHANNEL – MULTIMEDIA – MULTI-ACTIVITY STRATEGY

STRONG GROWTH THANKS TO THE MULTICHANNEL STRATEGY (+1.8 POINTS, AT 33.7 % W<50PDM)

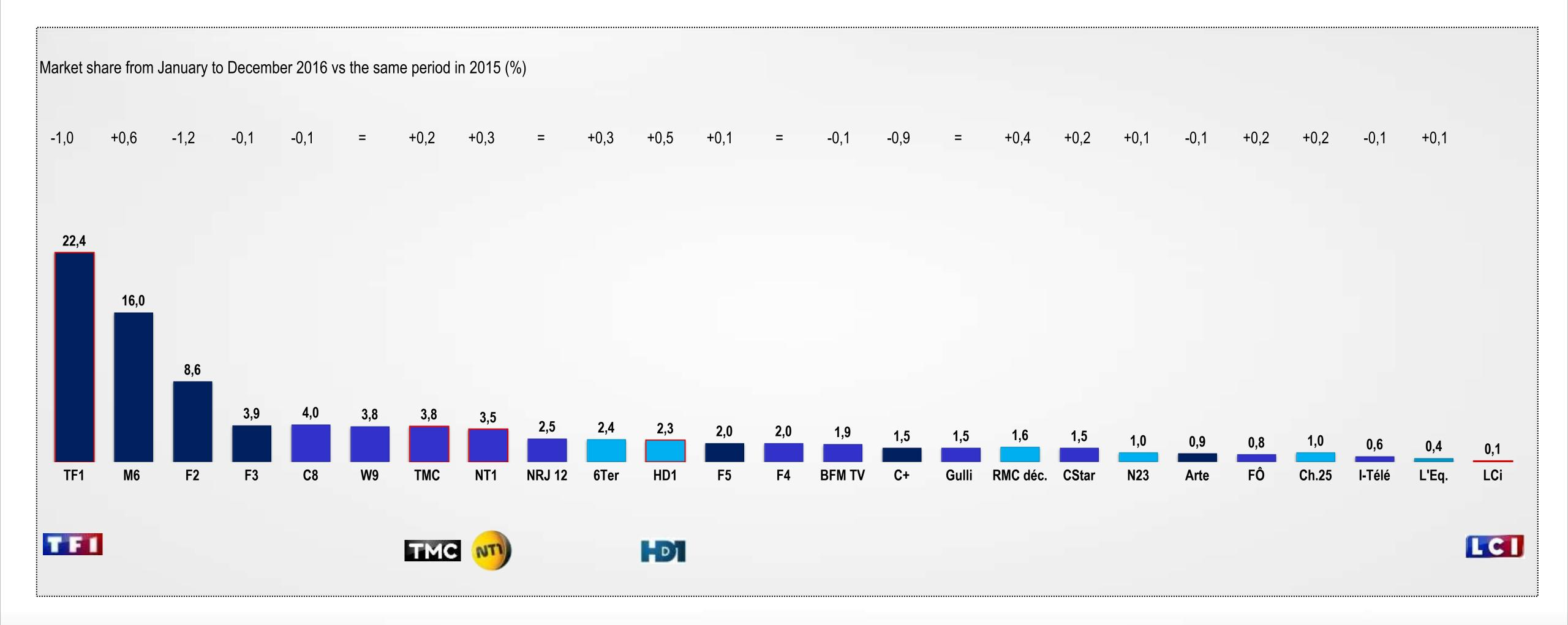




THE TF1 GROUP MAINTAINED STABLE RATINGS WITH TARGETS IN 2016 AT 32.1% (+ 0.1 PT, W<50PDM)

LE GROUPE

SHARE OF VIEWING AMONG W<50PDM - FROM JANUARY TO DECEMBER 2016



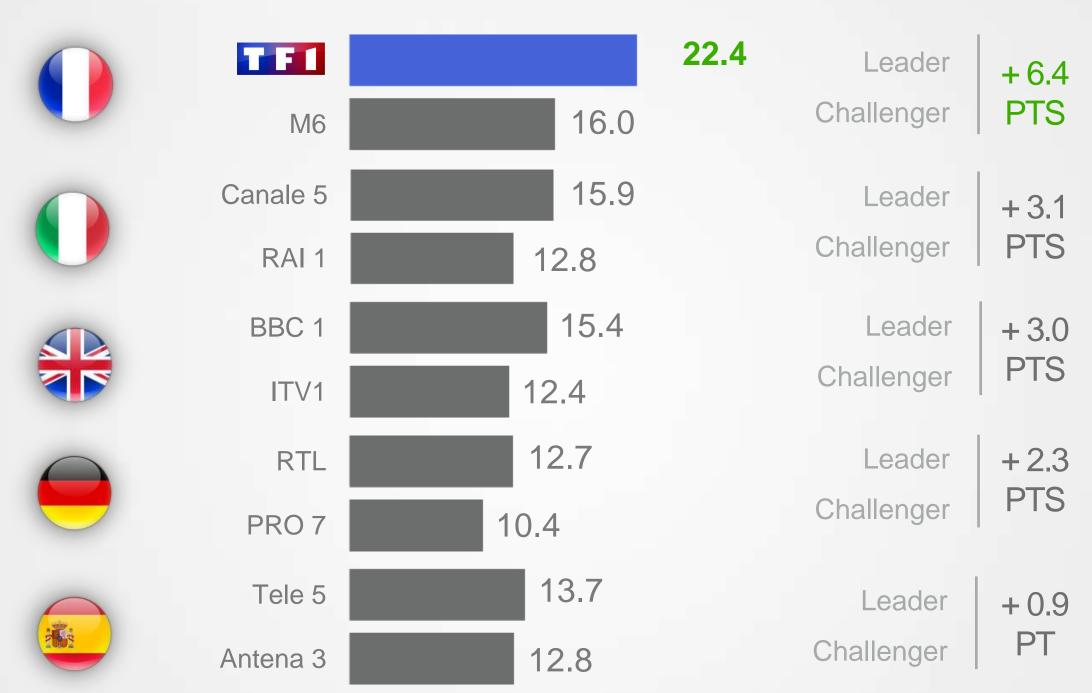


THE TF1 CORE CHANNEL KEEPS ITS UNRIVALLED STATUS IN EUROPE AS THE LEADER IN ITS MARKET

A UNIQUE LEAD OVER ITS MAIN RIVAL ON COMMERCIAL TARGETS



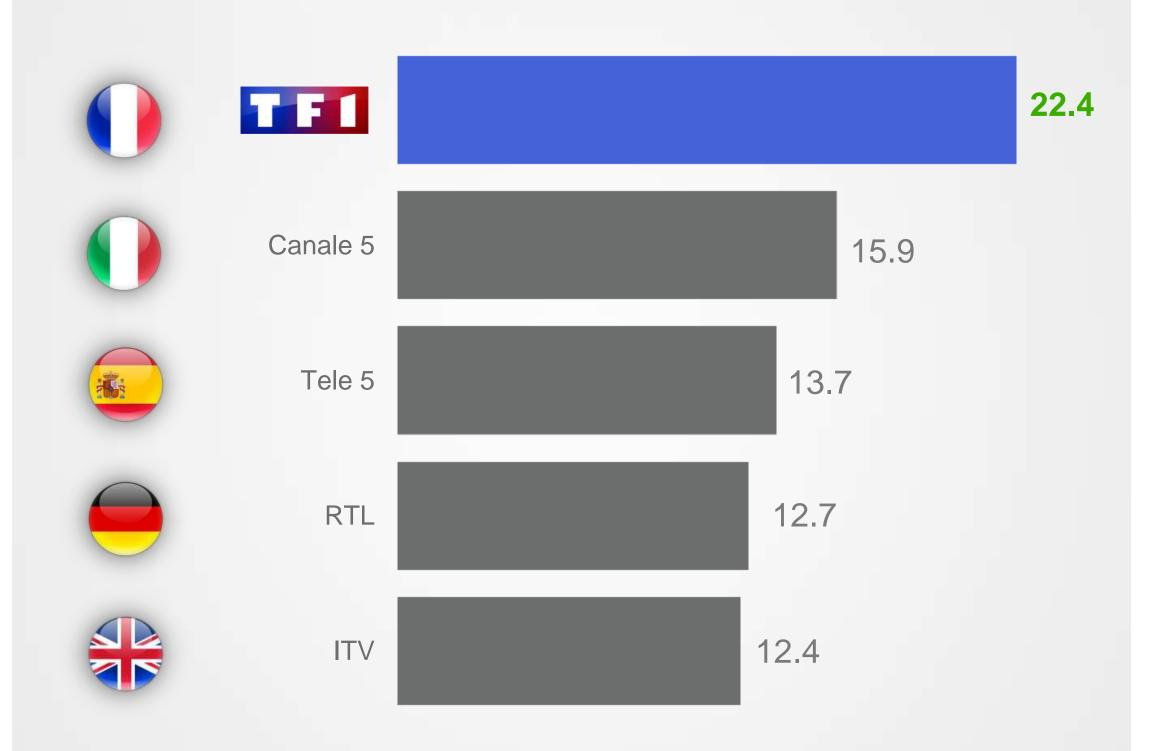
DIFF. VS CHALLENGER:



Source: Médiamétrie (France) – W<50PDM / Eurodata TV – BARB - Kanter Media (UK) – 16-44 year-olds / Eurodata TV – AGB – GFK (Germany) – 14-49 year-olds / Kantar Media (Spain) – 18-59 year-olds ABCD hab. Towns > 10,000 inhab. / Eurodata TV – Auditel – AGB Nielsen (Italy) – 15-64 year-olds

THE STRONGEST AUDIENCE SHARE FOR A PRIVATE LEADING EUROPEAN CHANNEL

(% AS WITH REFERENCE COMMERCIAL TARGET)



Source: Médiamétrie (France) – W<50PDM / Eurodata TV – BARB - Kanter Media (UK) – 16-44 year-olds / Eurodata TV – AGB – GFK (Germany) – 14-49 year-olds / Kantar Media (Spain) – 18-59 year-olds ABCD hab. Towns > 10,000 inhab. / Eurodata TV – Auditel – AGB Nielsen (Italy) – 15-64 year-olds

RENEWED PROGRAMMES AND POWERFUL CONTENTS

CORE CHANNEL

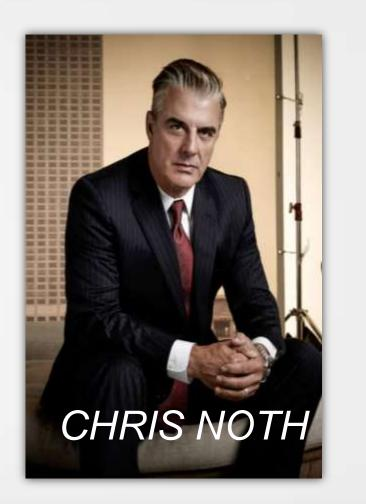
- TF1 achieved 90 of the top 100 ratings in 2016 in all programme categories (film, series, sport, news, etc.)
- TF1 took 36 spots in the Top 100 with French drama
- TF1 took 29 spots in the Top 100 with Entertainment programmes (unscripted)
- 19.3 million TV viewers = best ratings of the year for the Euro semi-final
- Powerful 1 o'clock and 8 o'clock news shows: 100% leader with individuals aged 4+

CONTENT



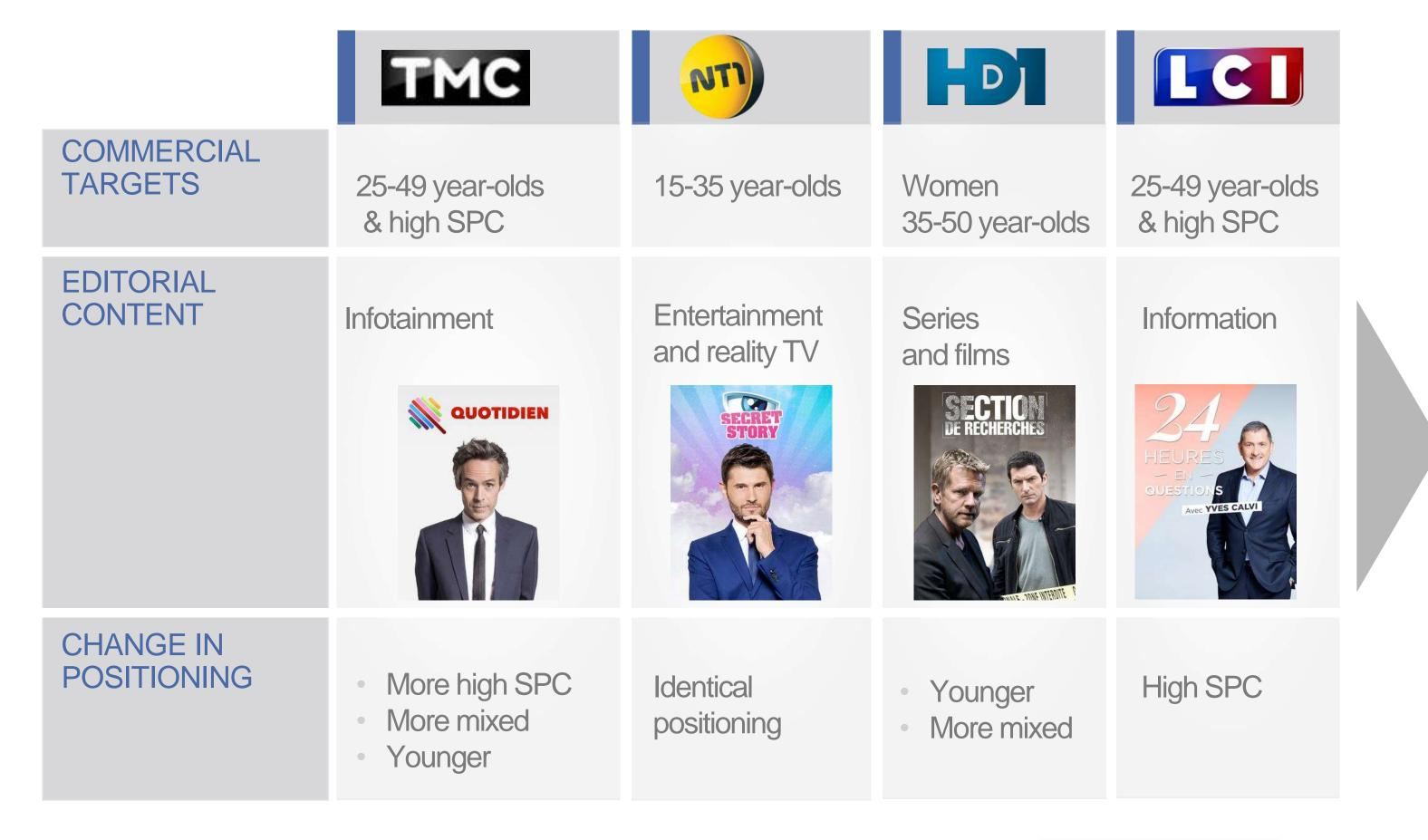
- Signature of a broadcaster/producer agreement
- Partnerships:
 - Innovation with the broadcast of the first two episodes of the series *Marseille* in partnership with Netflix
 - Trinity Agreement (RTL, NBC Universal): co-production of the series *Gone*
- Newen Studios: first year of a successful alliance





DTT CHANNELS WITH DIFFERENTIATED AND COMPLEMENTARY CONTENT

REPOSITIONING OF THE GROUP'S DTT CHANNELS

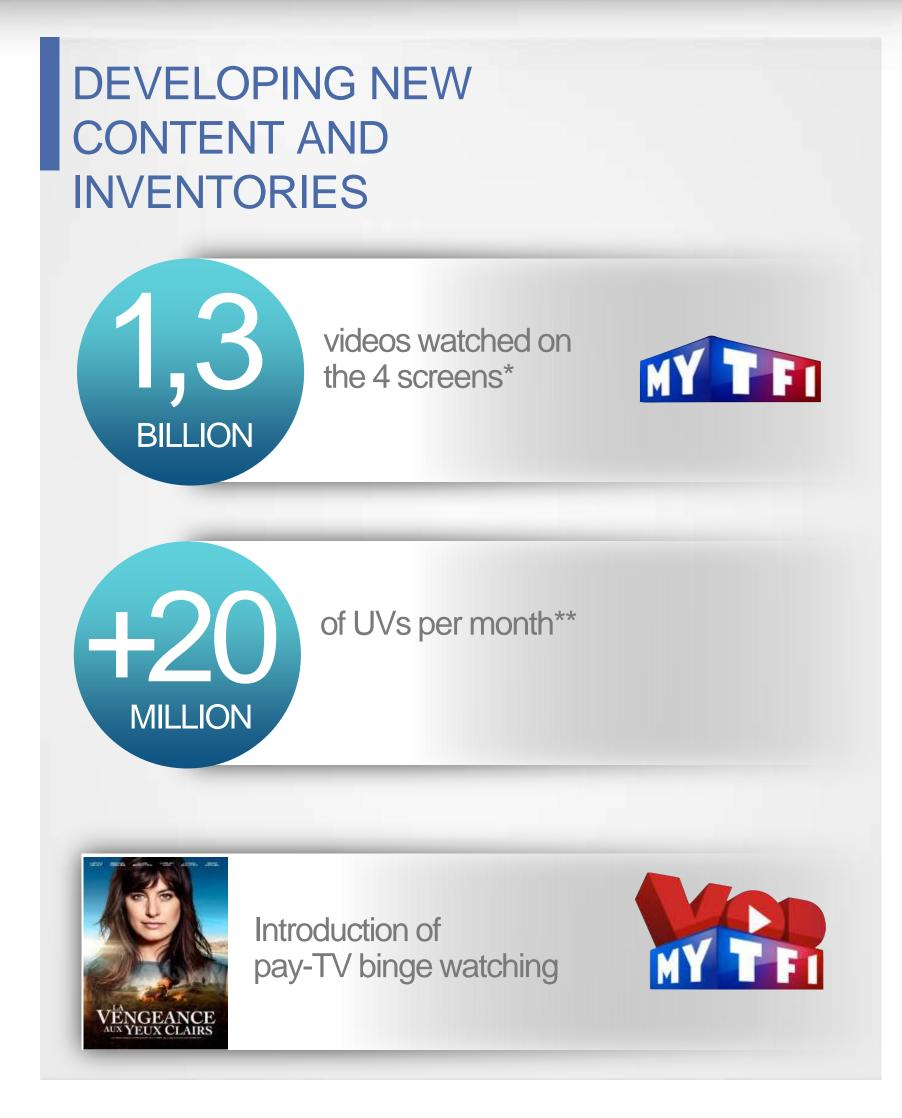



STRONG RATINGS INCREASE FOR THE GROUP'S DTT CHANNELS IN Q4 2016



SPC: Socio-Professional Category

ACCELERATION OF THE GROUP'S DIGITAL TRANSFORMATION







PREPARING FOR THE FUTURE – REACHING ALL AUDIENCES

STUDIOS AND ENTERTAINMENT: VARIOUS INITIATIVES IN ALL FIELDS



M. POKORA



N°1 best-seller for 10 weeks 480,000 copies sold

VINCENT NICLO



125,000 copies sold



MyTF1VOD



becomes the N°1 VOD platform in France (1)

SUCCESS IN CINEMAS



730,000 entries



785,000 entries












3.2 million entries



2.9 million entries







STRONG EXPORT PERFORMANCE:






Preparing the opening of two concert halls and a cumulated capacity of 5,150 seats in APRIL 2017, to develop supplementary business activity



REJUVENATED COLLECTIONS











NEW FIRST YEAR FOR A SUCCESSFUL PARTNERSHIP

RATINGS SUCCESS

series and films





DOCUMENTARIES AND REPORTS





HEALTH MAGAZINES AND REPORTS





INCREASED STRENGTH IN ANIMATION





NOMINATIONS: Best Animated Film Oscars 2017 & Golden Globes 2017



MAJORITY STAKE

NEWEN IS CAPITALISING ON ITS RATINGS SUCCESS

A RELEVANT AND RECOGNIZED SOCIAL RESPONSIBILITY POLICY

A RECOGNIZED CSR POLICY

- DJSI World et DJSI Europe Index (GOLD level)
- Ethibel Sustainability Europe
- Ethibel Excellence
- Ethibel Pioneer
- GAÏA INDEX (joint Second)
- Oekom : Prime Statut
- MSCI: Grade A









CHALLENGES FOR THE GROUP

CONTENT

- Ethics and compliance of programmes
- Representation of diversity
- Dialogue and closeness with audiences
- Responsible advertising

COMPANY

- Responsible use of data and cybersecurity
- Development of employee skills

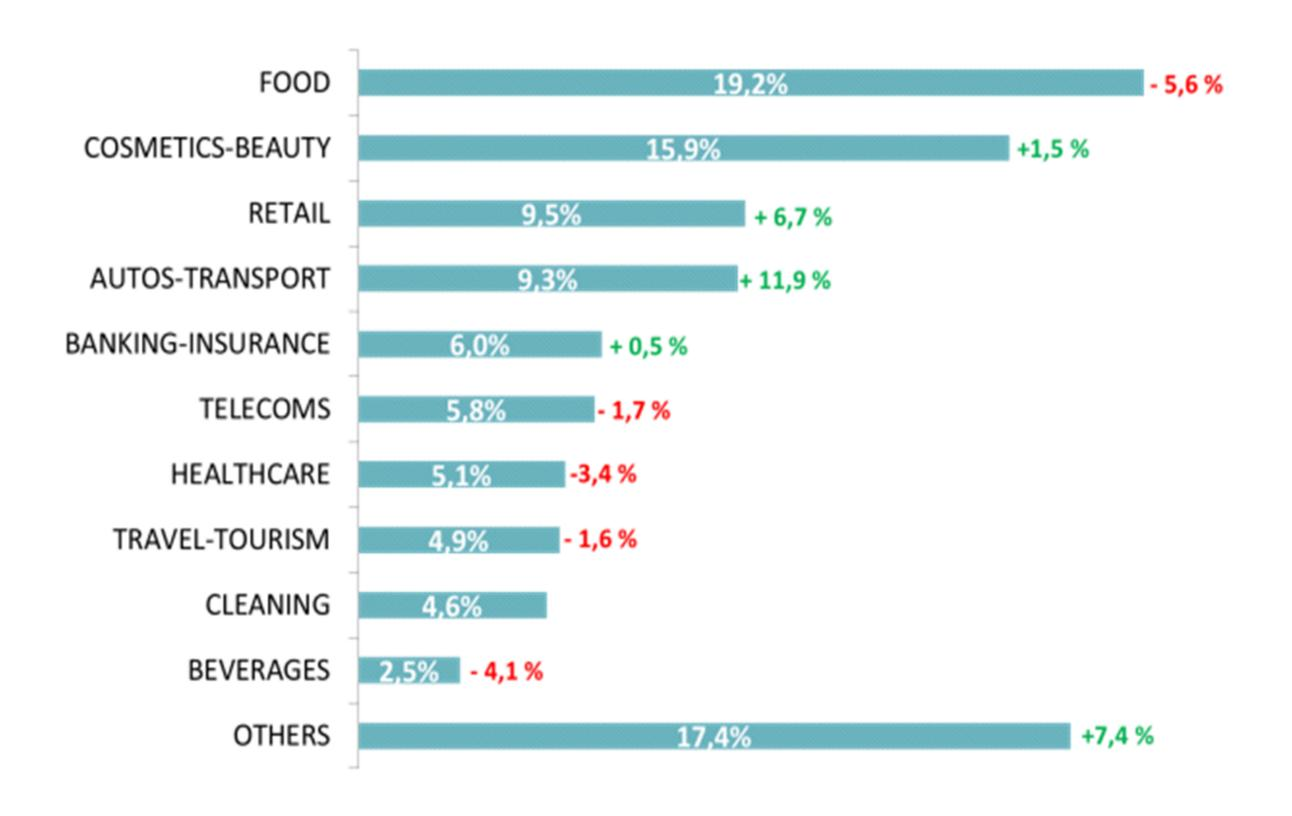
CREDO: OUR CSR COMMITMENT CONTRIBUTES TO THE CREATION OF VALUE

ANNUAL CONSOLIDATED REVENUE BREAKDOWN

€m	2016	2015	Var. €m	Var. (%)
BROADCASTING	1,669.9	1,736.1	(66.2)	-3.8%
FREE PLATFORMS	1,517.1	1,569.0	(51.9)	-3.3%
TV Advertising	1,455.3	1,469.9	(14.6)	-1.0%
Other Revenues	61.8	99.1	(37.3)	-37.6%
OTHER PLATFORMS AND RELATED ACTIVITIES	152.8	167.1	(14.3)	-8.6%
STUDIOS & ENTERTAINMENT	392.8	268.2	124.6	46.5%
TOTAL REVENUE	2,062.7	2,004.3	58.4	2.9%

€m	2016	2015	Var. €m	Var. (%)
CONSOLIDATED REVENUE	2,062.7	2,004.3	58.4	2.9%
GROUP TV ADVERTISING	1,530.1	1,554.2	(24.1)	-1.6%
OTHER REVENUES	532.6	450.1	82.5	18.3%

TRENDS IN GROSS ADVERTISING SPEND FOR TF1 GROUP CHANNELS (EXCLUDING LCI) DURING THE FY 2016



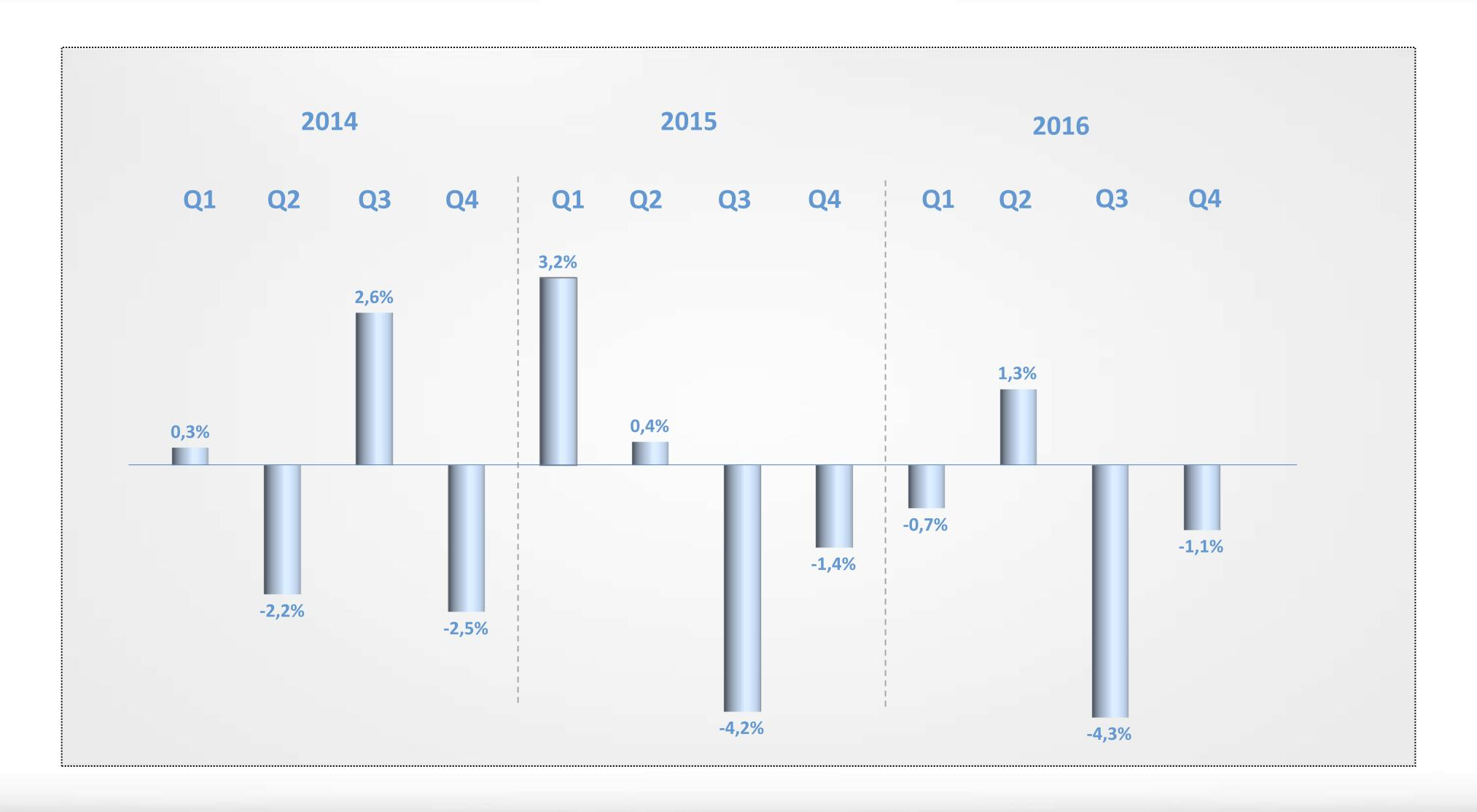
18 LE GROUPE

FOURTH QUARTER 2016: CONSOLIDATED REVENUE BREAKDOWN

€m	Q4 2016	Q4 2015	Var. €m	Var. (%)
BROADCASTING	508.5	517.1	(8.6)	-1.7%
FREE PLATFORMS	464.7	477.1	(12.4)	-2.6%
TV Advertising	439.4	444.4	(5.0)	-1.1%
Other Revenues	25.3	32.7	(7.4)	-22.6%
OTHER PLATFORMS AND RELATED ACTIVITIES	43.8	40.0	3.8	9.5%
STUDIOS & ENTERTAINMENT	127.5	87.2	40.3	46.2%
TOTAL REVENUE	636.0	604.3	31,7	5.2%

€m	Q4 2016	Q4 2015	Var. €m	Var. (%)
CONSOLIDATED REVENUE	636.0	604.3	31.7	5.2%
GROUP TV ADVERTISING	465.5	472.0	(6.5)	-1.4%
OTHER REVENUES	170.5	132.3	38.2	28.9%

AN ADVERTISING REVENUE* OF €1,455M FOR THE FY 2016

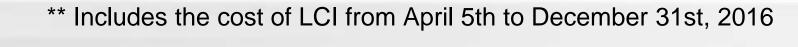


COST OF PROGRAMMES OF THE FREE-TO-AIR CHANNELS

€m	2016	2015	Var. €m	Var. (%)
Entertainment	269.5	285.5	(16.0)	-5.6%
TV dramas* / TV movies / Series / Theatre	312.1	316.7	(4.6)	-1.5%
Sports (excl. one-off sporting events)	49.0	45.0	4.0	8.9%
News**	140.7	107.3	33.4	31.1%
Movies	174.1	159.9	14.2	8.9%
Youth	15.1	15.0	0.1	0.7%
TOTAL EXCL. ONE-OFF SPORTING EVENTS	960.5	929.4	31.1	3.3%
One-off sporting events	46.1	26.8	19.3	ns
TOTAL INCL. ONE-OFF SPORTING EVENTS AND EXCL. NON-CURRENT CHARGES	1,006.6	956.2	50.4	5.3%

NON-CURRENT CHARGES	2016	2015	Var. €m	Var. (%)
Non-current expenses relating to co-production shares	25.4	-	ns	ns
Cost of LCI from 1st January to 4th April 2016 included in non-current charges	8.2	-	ns	ns

^{*} Excludes €25.4 million of non-current expenses relating to co-production shares in respect of TF1 Group Investments in French drama productions



CONSOLIDATED INCOME STATEMENT

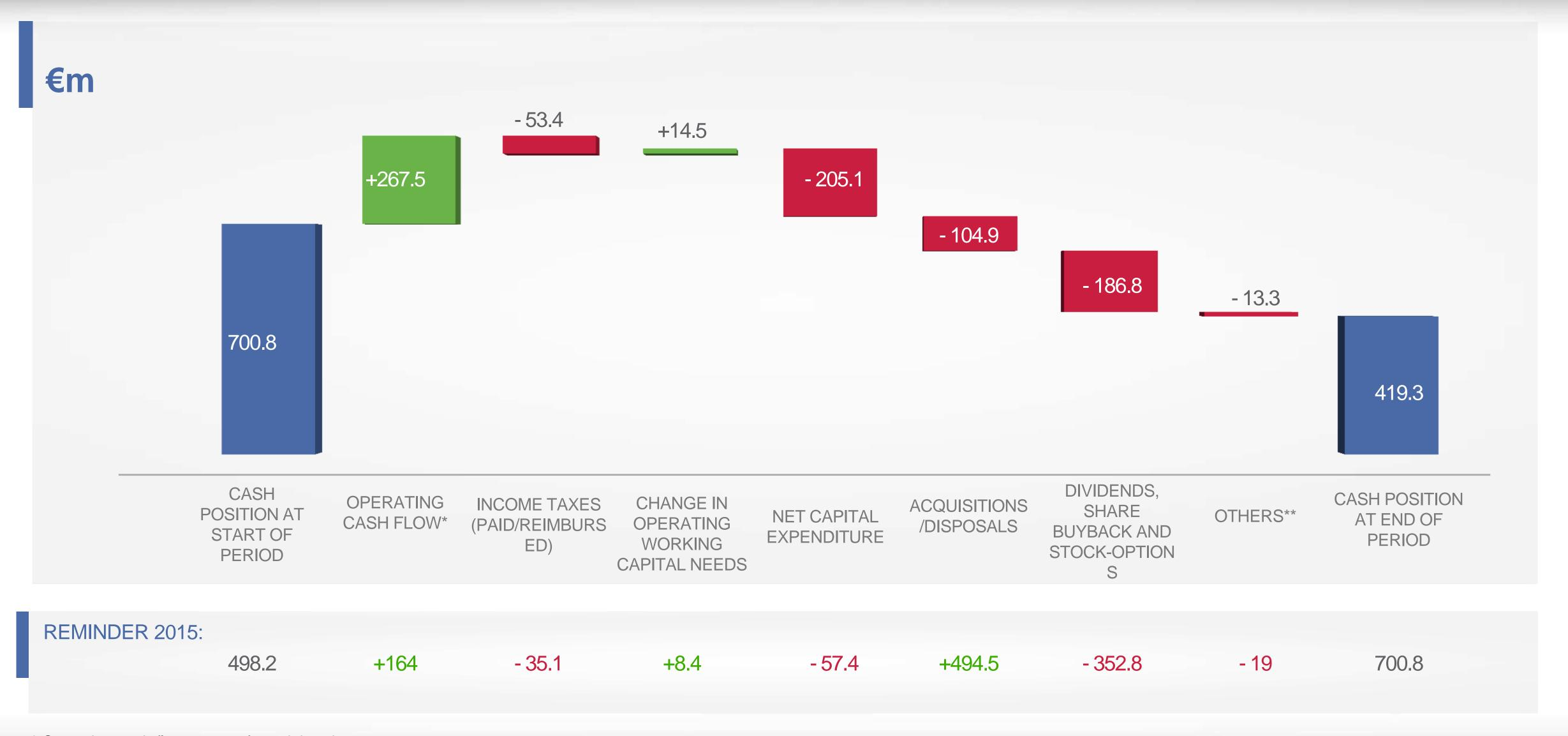
€m	2016	2015	Var. €m	Var. (%)
CONSOLIDATED REVENUE	2,062.7	2,004.3	58.4	2.9%
Total costs of programmes	1,006.6	956.2	50.4	5.3%
Other charges, depreciation, amortization, provision	926.7	890.1	36.6	4.1%
CURRENT OPERATING PROFIT CURRENT OPERATING MARGIN	129.4 6.3 %	158.0 * 7.9 %	(28.6)	-18.1%
Other operating income and expenses	(83.7)	(16.8)	(66.9)	ns
OPERATING PROFIT	45.7	141.2 *	(95.5)	-67.6%
Cost of net debt	(1.2)	1.1	(2.3)	ns
Other financial income and expenses	(4.5)	(3.2)	(1.3)	40.6%
Income tax expense	(5.9)	(42.3)	36.4	- 86.1%
Share of profits / (losses) of associates	9.9	6.5	3.4	52.3%
NET PROFIT FROM CONTINUING OPERATIONS	44.0	103.3	(59.3)	-57.4%
Post-tax profit from discontinued/held-for-sale operations	-	-	-	ns
NET PROFIT	44.0	103.3	(59.3)	-57.4%
Net profit attribuable to the Group	41,.7	99.9	(58.2)	- 58.3%
Attribuable to non-controlling interests	2.3	3.4	(1.1)	- 32.4%

^{*} Includes the gain arising on the deconsolidation of Eurosport France in Q1 2015 (33.7 million euros)

BALANCE SHEET

CONSOLIDATED ASSETS (€m)	DEC 31 st 2016	DEC 31 st 2015	Var. €m
Total non-current assets	1,093.1	841.8	251.3
Total current assets	2,122.,6	2,371.9	(249.3)
Held-for-sale assets	_	-	_
TOTAL ASSETS	3,215.7	3,213.7	2.0
NET CASH (+)	186.7	700.8	(514.1)
CONSOLIDATED LIABILITIES (€m)	DEC 31st 2016	DEC 31 st 2015	Var. €m
CONSOLIDATED LIABILITIES (€m) Total shareholders' equity shareholders' equity attribuable to the Group	DEC 31 st 2016 1,492.6 1,493.4	DEC 31 st 2015 1,761.8 1,741.7	Var. €m (269.2) (248.3)
Total shareholders' equity	1,492.6	1,761.8	(269.2)
Total shareholders' equity shareholders' equity attribuable to the Group	1,492.6 1,493.4	1,761.8 1,741.7	(269.2) (248.3)
Total shareholders' equity shareholders' equity attribuable to the Group Total non-current liabilities	1,492.6 1,493.4 322.0	1,761.8 1,741.7 63.1	(269.2) (248.3) 258.9

EVOLUTION OF GROSS CASH POSITION



^{*} Operating cash flow – cost of net debt – income tax expense



^{**} Cash inflows/outflows from/on acquisitions of financial assets, dividends received, other cash flows from investing activities, other transactions between shareholders, cash inflows from new debt contracted, repayment of debt (including finance leases), net interest paid (including finance leases)

RETURNS FOR SHAREHOLDERS

€58,6 m*

- ▶ € 0.28 per share redistributed to shareholders
- Or 1.33 times net income in 2016

€21,4 m

of the 2016 share buyback programme



After the payment of the dividend, the Group will have a cash level enabling it to develop and create future value





STRATEGIC REVIEW

THE MAIN CHALLENGES OF THE GROUP



CORE BUSINESS

TODAY...

- Develop a segmented and contributive multichannel offer
- Increase the profitability of our core business - linear TV (TF1)
- Monetise content in TV channels and MYTF1



...TOMORROW

- Develop new audiences and new advertising inventories on linear TV as well as on digital
- Monetize with advertisers our customer knowledge
- Increase our production of proprietary content

ENTERTAINMENT AND THE DEVELOPMENT OF BRANDS

- Generate new sources of revenue...
- ...creating and growing talents and brands



THREE GROWTH TERRITORIES:

DIGITAL

PRODUCTION

IMPROVED PROFITABILITY





TV VIEWING BEHAVIOUR IS SHIFTING TOWARDS ATAWAD

- Live TV: 3 hrs and 33 min in 2016, which is 5 min less than in 2015
- Time-shifted + Catch-up TV: 10 min, +4 min
- Live and replay 3 screens: estimated at 7 min 30 sec

LE GROUPE
PRODUCER AND
BROADCASTER OF HIGH
VALUE-ADDED CONTENT,
FULLY IN STEP
WITH THESE
CHANGES

NEW VIDEO VIEWING BEHAVIOR IS DEVELOPING

- VOD/SVOD
- Web video

TV CONTENT DOMINATES VIDEO CONSUMPTION

93% of the time length
 of video watched

OPTIMISE OUR INVESTMENTS IN CONTENT

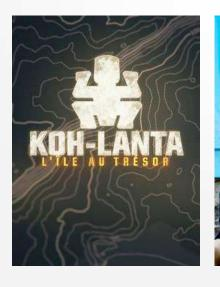
TO MAXIMIZE MULTICHANNEL AND MULTISCREEN RATINGS

BUILD A MULTICHANNEL GROUP COMBINING POWER AND TARGETING



THE PREMIUM AND UNIFYING CHANNEL

4+ ind. / W<50PDM







NEW BENCHMARK
CHANNEL FOR 25-49
YEAR-OLDS
25-49 year-olds / high SPC







THE UNMISSABLE CHANNEL FOR MILLENNIALS

15-35 year-olds





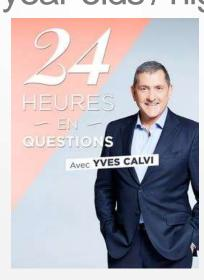
THE BEST IN DRAMA FOR W<50PDM

35-50 year-old women





FINGER ON THE NEWS
PULSE WITH MAJOR
SIGNATURES
25-59 year-olds / high SPC





SEPT-DEC 2016: LEADING GROUP WITH INDIVIDUALS WITH A LARGE LEAD ON ADVERTISING TARGETS AND A SHARP YEAR-ON-YEAR INCREASE

28.4%

Ind. AS (+0.4pts in 1 yr)

33.7%

W<50PDM AS (+1.8pts in 1 yr)

30.6%

25-49 year-olds AS (+1.3pts in 1 yr)







CONCENTRATE POWER **ON 12 NOON - 2 PM** AND 7 PM - 11 PM



THE TWO MAIN CHALLENGES IN 2017

ACCESS 7PM

- THE WALL
- LA SAGA

BUILD AN ALTERNATIVE OFFER TO US SERIES

MAXIMIZE THE MULTICHANNEL AND MULTIPLATFORM USE OF CONTENT





FIRST TV BROADCAST 6.6m FOR THE 4 EVENINGS

STRONG TIME-SHIFT VIEWING +0.9m, O/W 0.6m CATCH-UP



REBROADCAST THE DAY AFTER 0.4m FOR THE 4 EVENINGS

OVERALL: 11.8m VIDEOS VIEWED



DIGITAL: PREVIEW, EPISODES, BONUSES
PREVIEW: 300,000 VIDEOS VIEWED
ALTERNATIVE ENDING: 1.1m VIDEOS VIEWED

PAY BROADCASTING
146,000 PAY EPISODES
(RENTAL AND PURCHASE)







SECOND HALF OF THE ¼ FINAL
4.7m VIEWERS
HISTORIC RECORD FOR A DTT CHANNEL

VERY POSITIVE IMPACT ON THE GROUP AS IN THE DAYTIME



BIG RATINGS FOR SEMI-FINAL AND FINAL

6.9m FOR SEMI-FINAL IN PRIME TIME 8.7m FOR FINAL IN ACCESS (A HIGH OF 12.3m)



FINAL PHASE OF THE FRENCH NATIONAL FOOTBALL TEAM LIVE ON MYTF1

800,000 LIVE SESSIONS FOR THE 3 GAMES (O/W 340,000 FOR THE FINAL) 760,000 VIDEOS WATCHED IN TIME-SHIFT

DEVELOP RATINGS AND REVENUES ACROSS ALL MEDIA



OPTIMISE OUR INVESTMENTS AND CONTROL CONTENT COST

2

RETHINK OUR PURCHASING POLICY

SERIES

- Review our policy on *US output deals*
- Negotiate extended rights (full stacking), multichannel and multiplatform
- Shift to European cost-efficient series

DRAMA

- Develop new partnership models
- Systematic renegotiation of costs
- More broadcasts following new inter-professional agreements

UNSCRIPTED

- Renegotiate framework agreements
- Seek out new, less costly programme types (factuals and on-set unscripted shows) to prepare for the future

3

PRODUCE IN-HOUSE

NEWEN STUDIOS / TF1 PRODUCTION

- Maximize our dependent quota for drama (26%)
- Boost the in-house production of unscripted programmes

CO-PRODUCE INTERNATIONALLY

- Develop series adapted to the French market
- Share investments and revenues
 Example of Trinity

DEVELOP THE RATINGS AND USE OF OUR CONTENT ON DIGITAL MEDIA

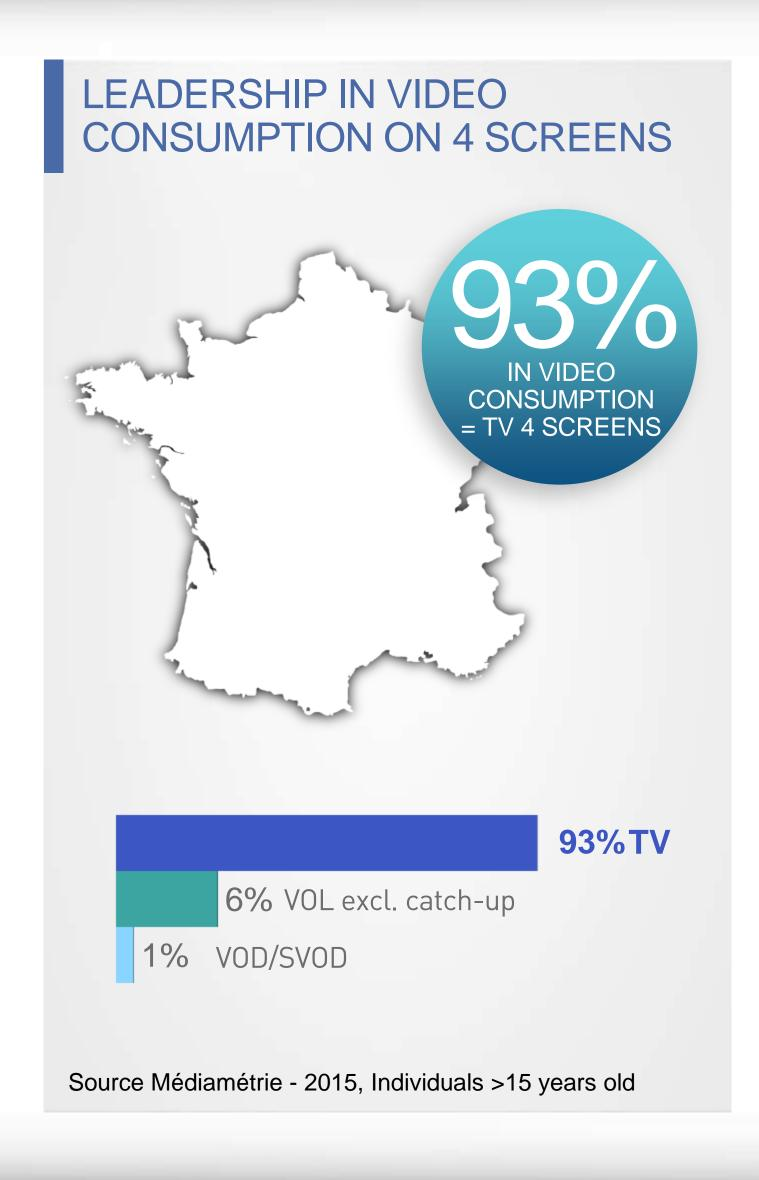
EXTEND VIDEO INVENTORY

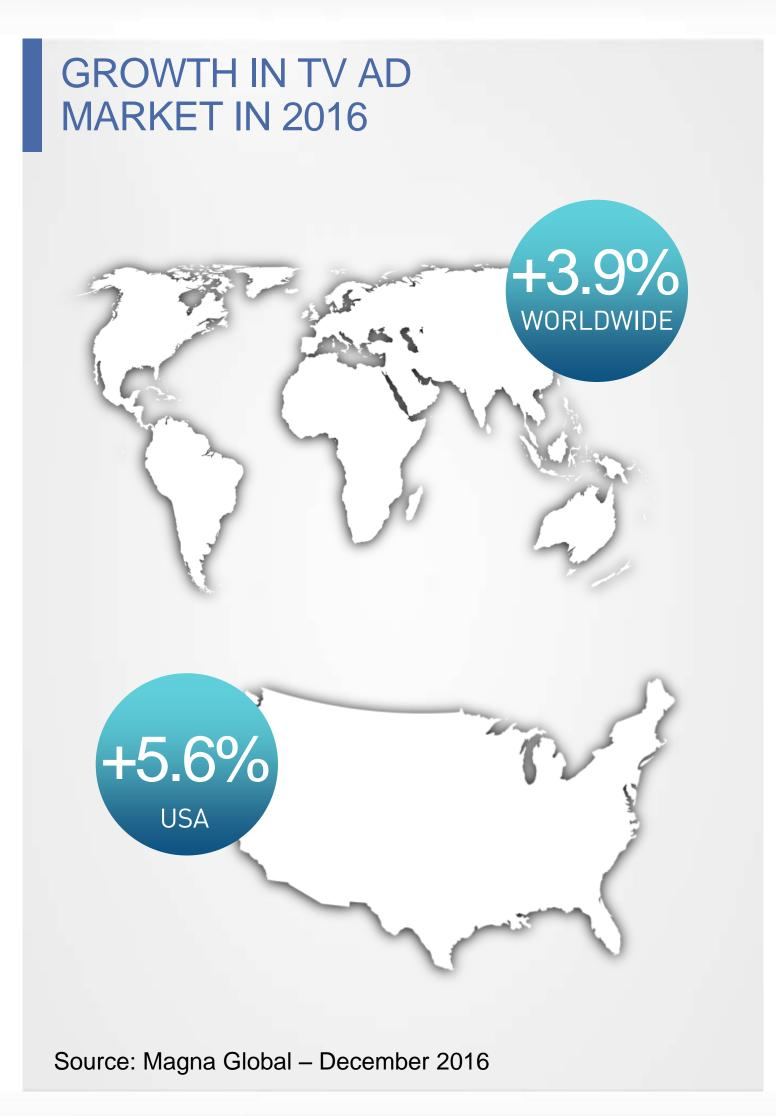
- NEGOTIATE RIGHTS FOR LONGER PERIODS
- PRODUCE SPECIFIC AND EXCLUSIVE CONTENT
 - Based on existing TV programmes (Bonus, Daily, etc.)
 - Create new content and introduce new talents (MinuteBuzz, Studio 71)

A CHRONOLOGY OF PROGRAMME USE THAT MAXIMIZES RATINGS AND REVENUES

- BEFORE BROADCAST
 - Preview
 - Entire previous season
- DURING BROADCAST
 - Full stack of episodes of French drama
 - Previous seasons via VOD
 - Use of Facebook and Twitter to contribute traffic
- ON YOUTUBE
 - Archives and excerpts already used on MyTF1

TV: A MEDIA OF THE FUTURE





MEDIA STRONG ON PERFORMANCE AND ROI

"FOR COCA-COLA, \$1 INVESTED IN TV GENERATES OVER \$2.13 IN ROI, COMPARED WITH JUST \$1.26 ON THE WEB."



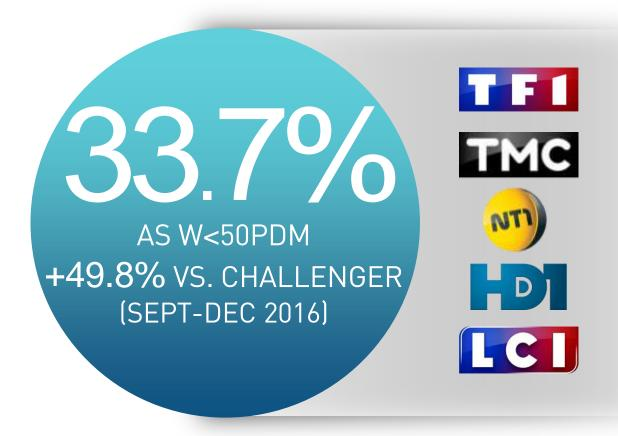
MARCOS DE QUINTO, CMO COCA-COLA

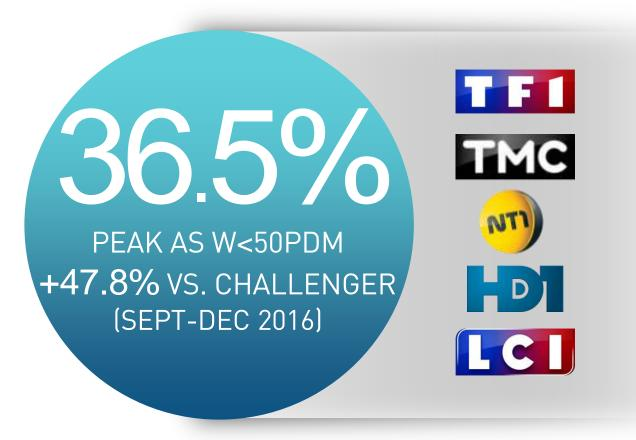
Source: NY Beverage Digest Conference

Future Smarts - 2016

CONFIRMED LEADERSHIP IN TV









A MAJOR PLAYER IN DIGITAL VIDEO ADVERTISING

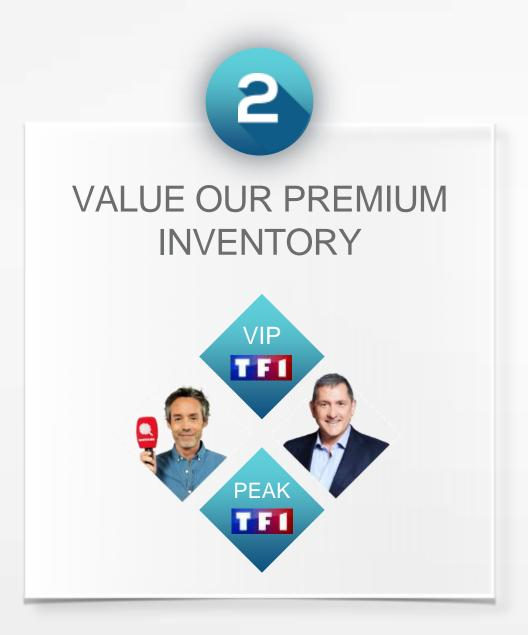




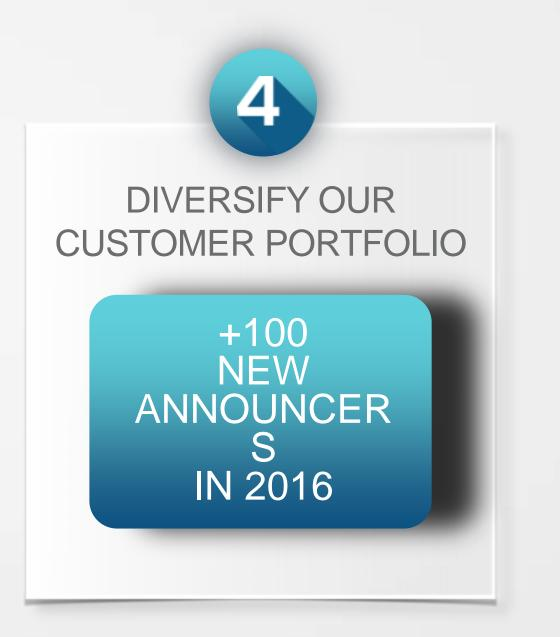
9 MONETISATION DRIVERS (1/3)

TF1 PUBLICITÉ: BUILD AN OFFENSIVE COMMERCIAL STRATEGY









9 MONETISATION DRIVERS (2/3)

TF1 PUBLICITÉ: STRENGTHEN OUR OFFER IN HIGH-POTENTIAL SEGMENTS








9 MONETISATION DRIVERS (3/3)

5 DISTRIBUTION / INTERNATIONAL






TO SUM UP: A MODEL IN TRANSFORMATION


- Build a multichannel Group combining power and targeting
- Optimise our investments and control content cost
- Develop the ratings and use of our content across all media
- Boost the monetisation of our content

FRAGMENTATION IN ADVERTISING INVESTMENTS OPENING UP NEW TERRITORIES OF EXPRESSION



STEPPING UP THE EXTENSION OF THE TF1 DIGITAL FOOTPRINT










NEW TERRITORIES OF EDITORIAL EXPRESSION TO CONQUER NEW TARGETS

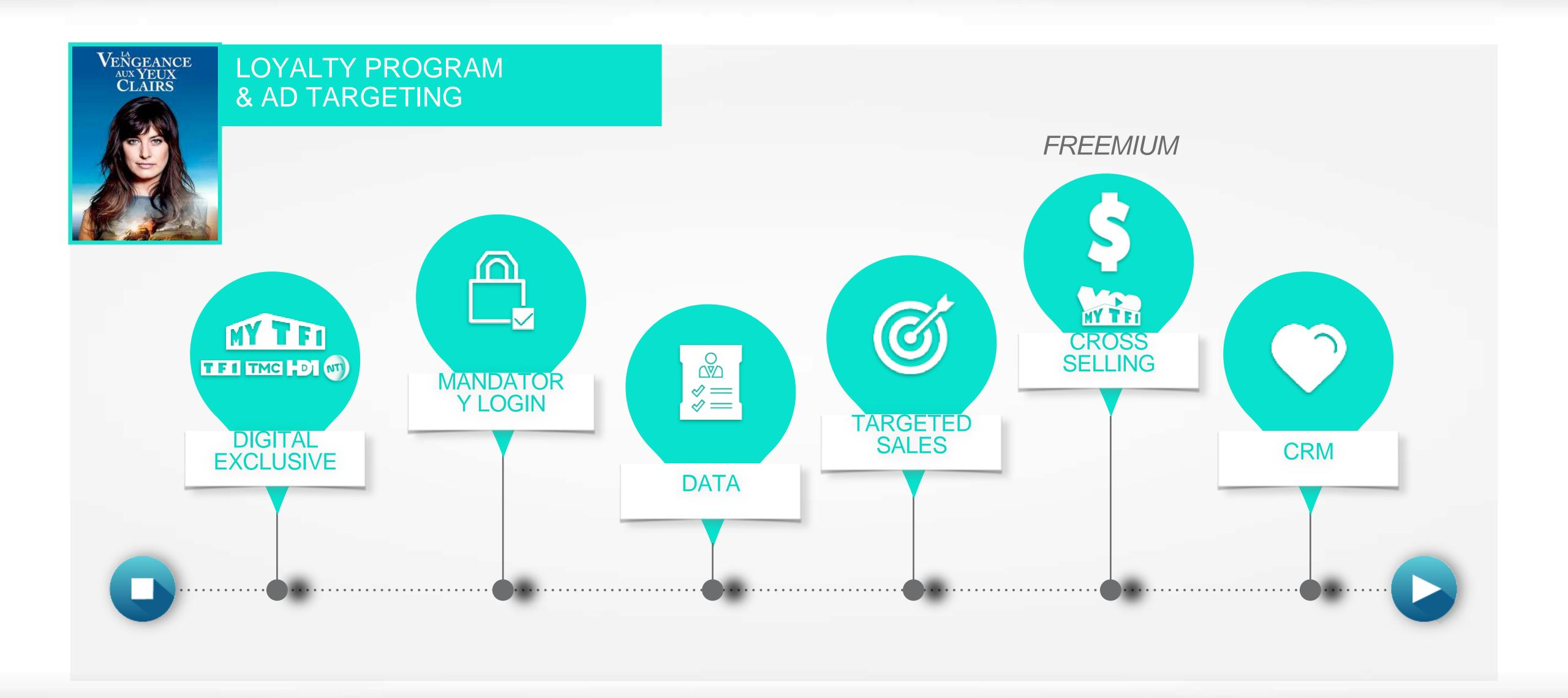


- "Social media" agency addressing Millennials as a priority
- Business model: 100% of brand content in the social media
- Positive EBIT



- A pan-European alliance
- An international MCN to accelerate the recruitment of talents and the monetisation of YouTube audiences
- Capturing international advertiser budgets through
 Studio71 inventories generated in France

MYTF1: DATA AND CRM AMPLIFY VALUE CREATION FOR AUDIENCES



VALUE RECOVERY DRIVER



DATA: A KEY ISSUE IN
THE VALUE RECOVERY OF OUR
INVENTORIES

- Predictive and loyalty-building
- Freemium
- Segmentation and sales per target
- Advertiser DMP connection

1



IDENTIFY AND CREATE NEW ADVERTISING INVENTORIES

 Adswitching: implemented during Euro competition and currently being rolled out on all the channels

2



NEW AD SERVER & PROCESS DIGITALIZATION

- Implementation of new
 Freewheel adserver: unified tooling for better management and optimised value
- Digitalisation of our sales processes & tools (la box)

3



QUALIFICATION OF OUR ISP INVENTORIES

4



NEW GROWTH TERRITORIES IN DIGITAL

- Step up the extension of the TF1 digital footprint
- Win over new targets with renewed content forms
- Rebuild value (data, relationship management)

PRODUCERS AND TALENTS AGGREGATOR



THROUGH A SERIES OF STRATEGIC ACQUISITIONS, NEWEN STUDIOS HAS DEVELOPED A RENOWNED GROUP MADE UP OF POWERFUL BRANDS WITH STRONG IDENTITIES



June 2008 **ACQUISITION OF TELFRANCE**



Feb 2010 ACQUISITION OF CAPA



Sep 2010 LAUNCH OF NEWEN AND NEW NAME FOR NEWEN DISTRIBUTION



2011-2012 LAUNCH OF NEWEN ACQUISITION OF NETWORK: 2 INTERNATIONAL PARTNERS

BAVARIA FILM **GLOBOMEDIA**



Feb – April 2014 FACTORY 11 AND CBS INTERACTIVE FRANCE

LES NUMÉRIQUES GAMEKULT BEAUTÉ TEST ZDNET.FR FOCUS NUMÉRIQUE CNET FRANCE



March 2015 **ACQUISITION** OF 17 JUIN



Jan 2016 **ACQUISITION BY** TF1 GROUP



Sep 2016 MAJORITY STAKE IN BLUESPIRIT



Feb 2017 **ACQUISITION OF** A STAKE IN TUVALU

2008

2017

VARIOUS AND DYNAMIC CLIENT PORTFOLIO

BROADCASTING SUCCESS IN ALL CATEGORIES

DRAMA



7.5m VIEWERS (28% AS) TF1



6.5m VIEWERS (24.8% AS) FRANCE 2



AVERAGE OF 5.6m VIEWERS FRANCE 2



TOTAL RATINGS 4.4m VIEWERS (1) FRANCE 3

GAME SHOWS & MAGAZINES

- HARRY (S5, France 3)
- LE MAGAZINE DE LA SANTÉ (S17, France 5)
- FAITES ENTRER L'ACCUSÉ (\$20, France 2)
- L'EFFET PAPILLON (S10, Canal +)
- Etc.

REPORTS

- LE JOURNAL DU CINÉMA (Canal +)
- ▶ 66 MINUTES (M6)
- ENVOYÉ SPÉCIAL (France 2)
- ► ENQUÊTE EXCLUSIVE (M6)
- Etc.

PRODUCTIONS FOR 2017



- CANDICE RENOIR (S6, France 2)
- CASSANDRE (S3, France 3)
- PLUS BELLE LA VIE (S13, France 3)
- SAGA D'ÉTÉ (TF1)



- VERSAILLES (S3, Canal +)
- LES ORIGINES DU MAL (S1, M6)
- THANKSGIVING (Arte)
- DICTE (S1, France 2)
- Nu (ocs)

NEW SECTORS - ANIMATION - UNSCRIPTED - DISTRIBUTION



ACQUISITION OF A MAJORITY STAKE IN BLUE SPIRIT (MA VIE DE COURGETTE, LES MYSTÉRIEUSES CITÉS D'OR, GRABOUILLON)



CREATION OF AN UNSCRIPTED PROGRAMME UNIT, PRODUCTION VALLEY



17 JUIN MÉDIA :

THE ALLODOCTEURS.FR HAS TOPPED THE MARK OF 5 MILLION UNIQUE VISITORS PER MONTH. MICHEL CYMES VOTED FRANCE'S FAVOURITE TV SHOW HOST FOR THE THIRD CONSECUTIVE YEAR



OFFICE OPENED IN LONDON FOR NEWEN DISTRIBUTION



VERSAILLES SOLD IN 136 COUNTRIES
TERROR STUDIOS SOLD IN 103 COUNTRIES

NEW TERRITORIES



Commercial and co-development agreements: RÉSEAU NEWEN NETWORK





ACQUISITION OF TUVALU: leading Dutch independent, 50 programmes a year





Drama co-development agreement with Keshet





Integration of new members rounding out the Newen Network in the following priority countries:









- UK
- Belgium
- Scandinavia
- Italy



Search for targets in UNSCRIPTED and DRAMA

NEW BUSINESS ACTIVITIES



VALUES AND OBJECTIVES SHARED BY ALL OUR MEDIA:

INFORM AND SUPPORT, WITH COMPLETE INTEGRITY, CONSUMERS AND BUSINESSES IN THEIR PURCHASE DECISIONS IN THE FOLLOWING FIELDS:



















KEY FIGURES

- ▶ 8.3 million individuals (1) consult the NEWEB group brands every month
- ▶ 86 employees specialised in digital
- ▶ 2,000 products tests a year
- ▶ 100 purchase and online comparison guides to advise our readers

AN AMBITIOUS STRATEGY

FOR A MULTICHANNEL, MULTIMEDIA AND MULTI-ACTIVITY GROUP

STRATEGIC FOCUSES

DEVELOP CONTENT AT COMPETITIVE COSTS

- Propose a range of attractive and differentiating content
- Acquire content at competitive prices
- Further our development in the production business

OF OUR CONTENT

- Broaden our distribution channels, including internationally
- Monetise with advertisers our customer knowledge
- Maintain a direct link
 with our consumers/viewers

MAXIMISE THE MONETISATION OF OUR LINEAR AND NON-LINEAR CONTENT

- Extend our inventory (social media, digital)
- Get better use out of our content to improve monetisation (replay, VOD, social media)
- The need to move up to European level to capture budgets

MAINTAIN LEADERSHIP WHILE INCREASING THE PROFITABILITY OF THE GROUP WITH PERMANENT DIGITAL SUPPORT

OUTLOOK

2017

- MAINTAIN OUR SHARE OF THE ADVERTISING MARKET
- CONFIRMATION OF THE PROGRAMME OF RECURRING COST SAVINGS AT AROUND €25M TO €30M

2019

- GROWTH IN NON ADVERTISING REVENUE FOR THE FIVE FREE-TO-AIR CHANNELS EXPECTED TO ACCOUNT AT LEAST ONE THIRD OF CONSOLIDATED REVENUE
- ► HOLD THE AVERAGE ANNUAL COSTS OF PROGRAMME (EXCLUDING MAJOR SPORTS EVENTS) AT €980M FOR THE FIVE FREE-TO-AIR CHANNELS FOR THE THREE COMING YEARS
- OBJECTIVE OF CURRENT DOUBLE-DIGIT CURRENT OPERATING MARGIN RATE FOR THE GROUP



APPENDIX

REGULATION: CURRENT SITUATION

Obligations to invest

- √ 3.2% in the co-production of European cinema works*
- √ 12.5% for the commissioning of national heritage audiovisual works*
 - o 64% of the previous investments commissioned from independent producers
 - o a producer is considered independent where the broadcaster owns less than 15% of its capital

Advertising

- ✓ Up to 12' per hour
- ✓ Up to 9' per hour on average each day
- ✓ Movies: up to 2 slots and 6' of advertising
- ✓ State-owned channels: no advertising broadcast from 8pm to 6am

Obligations to broadcast

- ✓ Cinema and audiovisual works: 60% European-origin and 40% French origin at least
- ✓ A maximum of 192 movies per year
- ✓ A minimum of 2/3 of the annual broadcasting airtime devoted to French-speaking programmes
- ✓ 750 hours of children's programmes
- √ 800 hours of news bulletins and magazines

Media Independance

- ✓ 49% maximum ownership (of the capital of a company operating a domestic DTT service with an average annual audience share >8% of total TV audience)
- ✓ 7 DTT licences
- ✓ 2 out of 3 media (among TV, radio and daily press, with national coverage)



^{*} of the previous year's net annual advertising turnover, within a calendar year

REGULATION: WHAT WE ARE LOBBYING FOR

Advertising

Prohibited sectors:

- ✓ Promotions in the retail sector
- ✓ Cinema (movie trailers...)
- ✓ Tobacco / Alcohol

Fiscal Issues

- ✓ Audiovisual taxes (CNC, France TV, radio, press): €88m in 2016
- ✓ Audiovisual sector financing (obligations to invest)

Production & Content

- ✓ Mandates for distribution of content
- √ >36% of dependent production
- √ 15% of ownership threshold
 (above which a producer is considered as dependent)

MORE FAIRNESS IN COMPETITION BETWEEN TV AND DIGITAL

CONTACT



Philippe DENERY – CFO pdenery@tf1.fr

Ghislain HÜE – Head of Investor Relations ghue@tf1.fr

Stéphanie LAVAL – Investor Relations slaval@tf1.fr

IR department Tel: 33-1 41 41 49 73 comfi@tf1.fr

TF1
1 Quai du Point du Jour
92 656 Boulogne-Billancourt Cedex
France
http://www.groupe-tf1.fr/en